The Global Lead Advice and Support Service (GLASS) provides information and referrals on lead poisoning and lead contamination prevention and management, with the goal of eliminating lead poisoning globally and protecting the environment from lead.



GLASS is run by The LEAD Group Incorporated ABN 25 819 463 114

Annual Activity Report of GLASS (Global Lead Advice & Support Service) to DSEWPaC (Department of Sustainability, Environment, Water, Population & Communities) 1 July 2010 to 30 June 2011

. Summary of Results	
Toll-free telephone line and email service	
Internet-based activities for the community / filling the gaps and increasing the un	nderstanding of publ
information on lead	
Complement and enhance the effectiveness of existing public information initiative	ves in relation to lead
abatement	
Assist in the national distribution of Lead Alert materials by the DSEWPaC	
. Telephone Bills	
Table 1: Statement of Telephone Bills July 2010 – June 2011	
. Results Tables and Figures	
Figure 1: Monthly Page Views on www.lead.org.au	
Table 2: Countries & Territories Visiting The LEAD Group's Website between 1	July 2010 & 30 June
2011 (Alphabetical order of web page views).	
Figure 2: Number of Countries & Territories Viewing www.lead.org.au Per Annu	um
Figure 3: Total Calls Handled by GLASS Per Financial Year	
Figure 4: Calls by Subject Per Financial Year.	
Figure 5: Percentage of Total Calls by Subject Since 1998	1
Table 3: Subjects Discussed In Calls in Financial Year 2009-2010 and 2010-201	1
Figure 6: Percentage of Total Calls by Subject in Financial Year 2009-2010	
Figure 7: Percentage of Total Calls by Subject in Financial Year 2010-2011	
Figure 8: Total NSW, Interstate and Overseas Calls in Financial Years Figure 9: Total Australian State/Territory and Overseas Calls in Financial Year	2010 2011
Figure 10: Origin of Overseas Calls in 2010-2011 Financial Year	2010-2011
Figure 11: Overseas Calls Except USA and Countries not Stated, in 2010-2011 F	Sinancial Voor
Table 4: Overseas Calls in 2010-2011 Financial Year	manciai Tear
Figure 12: Number of Calls by Category Per Financial Year	
Figure 13: Publications Distributed by GLASS per Financial Year	
Figure 14: DSEWPaC Publications Distributed by GLASS per Financial Year	
Table 5: Topics of Info Packs and Expert Referrals Distributed by GLASS	
Table 6: Library ID No. of DSEWPC Publications & the Info Pack Numbers which	ch contain them
Number of each of DSEWPaC publications distributed by GLASS in FY 2010-201	
Table 8: Web-published information about lead and lead abatement	
Table 9: How New GLASS Clients in FY 2010-11 Heard About Us	
. Staff	
Volunteers and Interns During FY 2010-11	
Table 10: GLASS Volunteers and Interns During FY 2010-11	
Table 11: Total Hours Worked at GLASS During FY 2010-11	
. Acknowledgements	
Report Contributors	
. Disclaimer	
. Appendix	
Table 12: Author, Title and URL & No. of Library Articles distributed by GLASS	



1. How GLASS Achieved its Objectives

by Elizabeth O'Brien and Anne Roberts

The objectives, as laid down by the funding body, were achieved by The LEAD Group administering the Global Lead Advice and Support Service (GLASS), thereby informing the public about the dangers represented by lead and how to ameliorate them, via provision of the following services (see Summary of Results below):

- a toll-free telephone line and email service see Table 1 and Figures 3-5, Table 3, Figures 6-11, Table 4, and Figure 12
- internet-based activities for the community to seek information about lead and lead abatement techniques and to maintain an online library database on lead issues – see Figures 1 and 2 and Tables 2, 8, 9 and 12;
- complement and enhance the effectiveness of existing public information initiatives in relation to lead abatement see Tables 8 and 9; and
- assist in the national distribution of materials produced by the Department of Sustainability, Environment, Water, Population & Communities about lead-based paint and any other lead issues see Figures 13 and 14 and Tables 5, 6 and 7.

Problems encountered

The most outstanding problem encountered during the year, apart from the on-going one of having only one person who is responsible, in the end, for everything, has been the breakdown of the server. This has affected our data-entry rate and thus statistical reporting appears down compared to previous years.

In October 2010, the 2004-purchased server's connection to the external hard drive began to become corrupted, affecting the backup files. In December 2010, the server hard drive in the area of the database began to become corrupted, affecting the functioning of the database. We applied to the Department of Sustainability, Environment, Water, Population and Communities, for funding for a replacement server. Our System Administrator and SQL Database Manager, who are volunteers, spent many hours achieving temporary fixes to make the database mostly functional and using a donated backup computer to ensure backup was happening. The grant payment (including \$4000 for the server) arrived on 19/06/2011 and the new server itself arrived shortly after that.

Our System Administrator and SQL Database Manager volunteers, spent many weekends and evenings working with the corrupted server, in order to try to avoid having to pay for the change-out, while still allowing data-entry to be done in business hours. It got to the point where an IT professional had to be called in, and return multiple times to fix problems as they arose. The final "fix" occurred on 16/9/11. This three month period towards the end of the financial year and before the annual report is due, is typically when catch-up data-entry of emails sent and received (including library articles received) and phonecalls recorded in Word during the Financial Year can occur, but we had so many days of non-working database that we are still thousands of entries behind.



IT costs to date have been \$2008.50 (not including the final bills for ensuring functional backing up). We will probably spend at least \$2200 (not subject to GST) on our server change-out, and in the process have lost data-entry time. These calls, which were handled, will be missing from the statistics, which will give the impression that we had fewer enquiries this year, with less data-entry of emails happening due to computer downtime our clearing house function was significantly impacted leading to far fewer articles being added to the library this year than in any of the past several years (See complement and enhance the effectiveness of existing public information initiatives in relation to lead abatement in Summary of Results below). We therefore request a further \$2200 in FY 2011-12 for unavoidable costs for the server change-out.

Another problem, reported to our funding agency, is increased costs associated with the increasing sale of lead test kits. The advice which we send out with the kits, and on the results of the tests, including 'Info Packs' on specific topics relevant to the results, are all part of the work of GLASS. So we requested moving the costs of postage and stationery of the kits, from The LEAD Group account to the GLASS bank account, and are grateful for the \$1000 extra funding that was granted in anticipation of increased kit sales (and thus postage, etc.).

With three additional paid full-time members of staff, we would be able to achieve far more proactive provision of information and advice and increase the number of overseas and Australian referrers and website links to our website. Reducing the incidence of lead exposure and its negative impacts, would lead to a lower cost to the community from the ongoing health and community costs. It simply is not possible for one person, in this case the Manager - to carry out and supervise all this activity WITHOUT putting in an average of 55 hours per working week (the grant is insufficient to cover overtime pay). (See Table 11) Four staff would be optimal but there is a desperate need to have another manager in the training phase so that Elizabeth can, in time, take the long service and annual leave she has accrued, and the service can continue to operate. In May 2011, Elizabeth's doctor ordered her to cut her working hours down to 38 per week, and take a break every hour, in order to prevent pain from too much typing. In response, the Committee decided to hire a part-time Administrator, Ardhika Wira, on a minimum wage taken from our kit sales account, and a commission from each kit sale. The Committee also agreed to pay our GLASS Administrator for an extra three hours per week, to take some load off Elizabeth in her attempts to gain more funding for GLASS, so as to employ a trainee Manager.



2. Summary of Results

Toll-free telephone line and email service

- In FY 2010-11 the GLASS manager, administrator and volunteers handled **7,006** calls (phone and email) (down from **8,050** in the previous FY). (See Figure 3)
- At the end of June 2011 there were **82,442** calls data-entered in our database up from 7**5,409** at the same time last year.
- 37% of GLASS calls in 2011 year to date came from NSW, 43% came from Overseas and 20% came from Interstate. Of the 2924 calls (mainly emails), from overseas, 69% were from the USA, 27% were from the rest of the world and 4% were from countries not-stated. Of the 785 calls from countries (not including US) that were stated in the email, 57 were from Kenya, 55 were from India, 50 were from Canada, 49 were from United Kingdom, 44 were from the Philippines, 38 were from Czech Republic, 37 were from Germany, 35 were from Indonesia, 28 were from each of Switzerland and Russian Federation and 22 were from each of China (PRC) and Malaysia. (Figures 8-11 & Table 4).
- In responding to calls and in an effort to let people know about newly web-published articles, Elizabeth distributed 56, 810 copies of library articles to individuals, NGO's, government agencies, building contractors, etc (mostly by email attachment or weblink).
- **66 volunteers** provided GLASS as a service to the public in the report period (see list of names in Staff section Table 10 below). The one full-time staff member, Manager, Elizabeth O'Brien, provided a highly valuable community service in training/supervision and being a referee so that many of these volunteers successfully obtained paid work or scholarships as a result of their GLASS experience. Elizabeth worked **2,641.5** hours and David our webmaster worked **1,342.75** hours of the **9221.45** total hours worked in the year (See Table 11).

Internet-based activities for the community / filling the gaps and increasing the understanding of public information on lead

- The page views for the 12 months from July 01, 2010 to June 30 2011 was **280,049+** page views on www.lead.org.au by **166,849+** visitors from **218** countries & territories, making **1,952,417+** page views since 2002 when the first web counter was installed (Figure 1, 2 & Table 2).
- 12 fact sheets, 4 newsletters, 9 reports (see Table 8), as well as numerous additions to the Useful Links page (at http://www.lead.org.au/referral lists.html) and Referrals Lists (at http://www.lead.org.au/referral lists.html).
- The LEAD Group's website now has fact sheets, media releases and newsletters in the 3 top languages used on the internet, English, Chinese and Spanish, an Arabic fact sheet and Indonesian reports and fact sheets were also added.
- In response to phone and email inquirers from around the world, and by handing out info at the Sydney EcoXpo and Marrickville Sustainability Night in May, GLASS staff and volunteers distributed 56,810 library articles.



• There are now **5,574** entries in our Experts database (up from **5,474** at the same time last year) comprising both individual and organisational expertise in all matters relating to lead, likely this is also the largest lead experts database in the world.

Complement and enhance the effectiveness of existing public information initiatives in relation to lead abatement

- Publications research, written and published online by the web group always include links to the research and news articles and by web-publishing these links in the context of an easy to read accessible article. We are complementing and enhancing existing public information initiatives.
- Our online searchable database continues to be the largest publicly-accessible lead library on the planet. This online searchable library database is the result of our clearing house function, whereby we receive emails from around the world which contain articles and we filter what is sent to us and choose those which are worthy of being added to our lead library. This filtering process is done according to credibility of the author and publisher and whether the article is similar to something we already have, in which case we don't save it to avoid repetition. In this way reliable articles which are accessible in a fully searchable format are available at http://www.lead.org.au/fs-index.html which links to our SQL database directly. At the time of writing this report there are 6,843 library articles (searchable by title, author, topic and keyword) about lead accessible via our website (up from 6,225 at the same time last year).

Assist in the national distribution of Lead Alert materials by the DSEWPaC

- In FY 2010-11 Australian inquirers were sent **734** copies of DSEWPaC's publications (up from **519 in FY 2009-10)**. The most sent DSEWPac material was again the 2009 3rd edition of "Lead Alert: Six Step Guide to Painting Your Home", **583** copies of this booklet being sent (up from **406 in FY 2009-10)**.
- Several pages on The LEAD Group's website link to DSEWPaC Lead Alert booklets and fact sheets



3. Telephone Bills

Table 1: Statement of Telephone Bills July 2010 - June 2011

Payments:	to Telstra*	to Optus	to Vodafone ¹	
Jul 2010	\$426.52	\$48.00	\$0	
Aug 2010	\$393.67	\$0	\$0	
Sept 2010	\$411.39	\$0	\$0	
Oct 2010	\$271.77	\$0	\$0	
Nov 2010	\$276.54	\$0	\$0	
Dec 2010	\$285.76	\$29.09	\$0	
Jan 2011	\$206.16	\$0	\$30.00	
Feb 2011	\$278.75	\$0	\$0	
Mar 2011	\$265.55	\$0	\$60.00	
Apr 2011	\$336.93	\$0	\$0	
May 2011	\$251.46	\$0	\$0	
Jun 2011	\$326.65	\$0	\$60.00	
TOTAL	\$3,731.15	\$77.09	\$150.00	\$3,958.24

⁺ all payments are inclusive of GST.

^{*} payments to Telstra include all directory charges and costs of 1800 626 086 - the Australia-wide **freecall** line, which also accepts calls from mobiles and messages after hours and when engaged. One pre-paid Optus mobile was operational until January.

¹In January mobile service provider was changed to Vodafone which was used for the remainder of the FY.

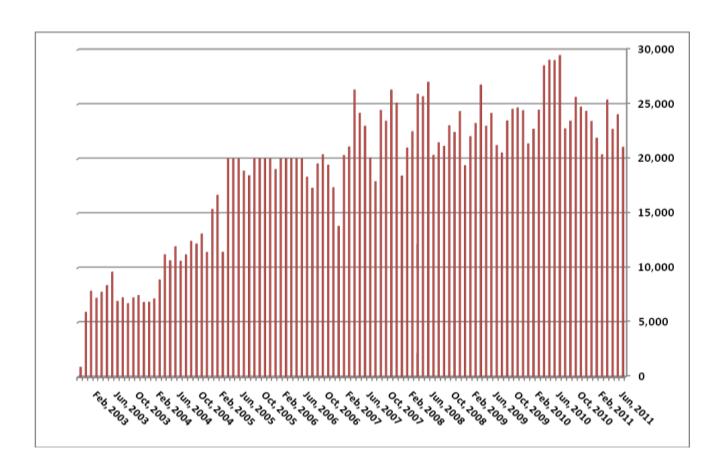


4. Results Tables and Figures

The Tables and charted Figures below are from The LEAD Group's WebMaster and the GLASS MS SQL database as well as the Excel Shift Roster for volunteers and staff.

The SQL data is analysed by caller's country of origin, Australian state or territory, lead issue discussed (call subject) and the category of the enquirer as per Figures 3-13.

Figure 1: Monthly Page Views on www.lead.org.au
Source: David Ratcliffe, Webmaster



The page views for the 12 months from July 01, 2010 to June 30 2011 was **280,049+** page views on www.lead.org.au by **166,849+** visitors from **218** countries & territories, making **1,952,417+** page views since 2002 when the first web counter was installed.

NB: the monthly hit counter obtained from the Free Public Domain allowed only 20,000 page views and then stopped counting. This limit was regularly exceeded from March 2005. In July 2006 we switched to a new counter that counted above 20,000.

The count for this year is not the full count, the "new counter" unexpectedly closed down in May 2010 and all pages were converted to Google Analytics.



Table 2: Countries & Territories Visiting The LEAD Group's Website between 1 July 2010 & 30 June 2011 (Alphabetical order of web page views).

Source: David Ratcliffe, Webmaster

1.	Afghanistan	56.	Dominican	109.Kosovo	167.Réunion
2.	Albania		Republic	110.Kuwait	168.Romania
3.	Algeria	-	Ecuador	111.Kyrgyzstan	169.Russian
4.	Andorra	58.	Egypt	112.Laos	Federation
5.	Angola	59.	El Salvador	113.Latvia	170.Rwanda
6.	Anguilla		Eritrea	114.Lebanon	171.Saint Kitts and
7.	Antigua and		Estonia	115.Lesotho	Nevis
	Barbuda		Ethiopia	116.Liberia	172.Saint Lucia
8.	Argentina	63.	European	117.Libya	173. Saint Vincent and
9.	Armenia		Union	118.Liechtenstein	the Grenadines
-	Aruba	-	Faroes Island	119.Lithuania	174.Samoa
11.	Australia		Fiji	120.Luxembourg	175.Saudi Arabia
	Austria		Finland	121.Macau	176.Senegal
	Azerbaijan	-	France	122.Macedonia	177.Serbia
	Bahamas	68.	French	123.Madagascar	178.Seychelles
_	Bahrain		Guiana	124.Malawi	179.Singapore
	Bangladesh	69.	French	125.Malaysia	180.Slovak Republic
	Barbados		Polynesia	126.Maldives	181.Slovenia
	Belarus	70.	French	127.Mali	182. Solomon Islands
	Belgium		Southern	128.Malta	183. Somalia
	Belize		Territories	129.Marshall Islands	184. South Africa
	Benin		Gabon	130.Martinique	185.Spain
	Bermuda		Gambia	131.Mauritania	186.Sri Lanka
	Bhutan		Georgia	132.Mauritius	187.Sudan
	Bolivia		Germany	133.Mexico	188.Suriname
25.	Bosnia and	_	Ghana	134.Micronesia	189.Swaziland
00	Herzegovina		Gibraltar	135.Moldova	190.Sweden
_	Botswana	//.	Great Britain	136.Monaco	191.Switzerland
	Brazil	70	(UK)	137.Mongolia	192.Syria
28.	British Indian		Greece	138.Montenegro	193.Taiwan
20	Ocean Territory	-	Greenland	139.Montserrat	194.Tajikistan
	Brunei Darussalam		Grenada	140.Morocco	195.Tanzania
	Bulgaria		Guadeloupe	141.Mozambique	196.Thailand
_	Burkina Faso	-	Guam	142.Namibia	197.Timor-Leste
	Burma (Myanmar)		Guatemala	143.Nauru	198.Togo
	Cambodia Cameroon		Guernsey Guinea	144.Nepal 145.Netherlands	199.Tonga
	Canada		Guinea-	146.Netherlands Antilles	200.Trinidad and Tobago
		00.	Bissau	147.New Caledonia	201.Tunisia
	Cape Verde Cayman Islands	97	Guyana	147.New Caledonia 148.New Zealand	202. Turkey
	Chad		Haiti	(Aotearoa)	203. Turkmenistan
	Chile		Honduras	149.Nicaragua	204. Turks and Caicos
	China		Hong Kong	4=0 11 1	Islands
	Christmas Island		Hungary	150.Nigeria 151.Norfolk Island	205.Uganda
	Cocos (Keeling)		Iceland	152. Northern Mariana	206.Ukraine
	Islands		India	Islands	207. United Arab
43	Colombia		Indonesia	153. Norway	Emirates
	Comoros		Iran	154.Oman	208. United States
	Congo, Democratic		Iraq	155.Pakistan	209.Uruguay
	Republic of		Ireland	156.Palau	210.Uzbekistan
46.	Congo, Republic of	-	Isle of Man	157.Palestinian	211.Vanuatu
	Cook Islands		Israel	Territories	212.Venezuela
	Costa Rica).ltaly	158.Panama	213. Vietnam
	Cote D\'Ivoire		.Jamaica	159.Papua New Guinea	214. Virgin Islands
	(Ivory Coast)		2.Japan	160. Paraguay	(British)
50.	Croatia (Hrvatska)		3.Jersey	161.Peru	215. Virgin Islands
	Cuba		Jordan	162.Philippines	(U.S.)
	Cyprus	_	5.Kazakhstan	163.Poland	216. Yemen
	Czech Republic		5.Kenya	164.Portugal	217.Zambia
	Denmark		'.Kiribati	165.Puerto Rico	218.Zimbabwe
55.	Dominica	108	3.Korea (South)	166.Qatar	
			. ,		



Figure 2: Number of Countries & Territories Viewing www.lead.org.au Per Annum



The number of Countries & Territories visiting The LEAD Group's (TLG's) website in the 12 months from 1 July 2010 to 30 June 2011 was **218** Countries & Territories.

Source: David Ratcliffe, Webmaster



10000 8000 4000 2000 2000 2000 Year

Figure 3: Total Calls Handled by GLASS Per Financial Year

Total calls (phone and email) handled in all years to date is over **83,233.** In FY 2010-11, GLASS staff and volunteers handled **7,006** calls (down from **8,050** in the previous FY).

Source: GLASS Database

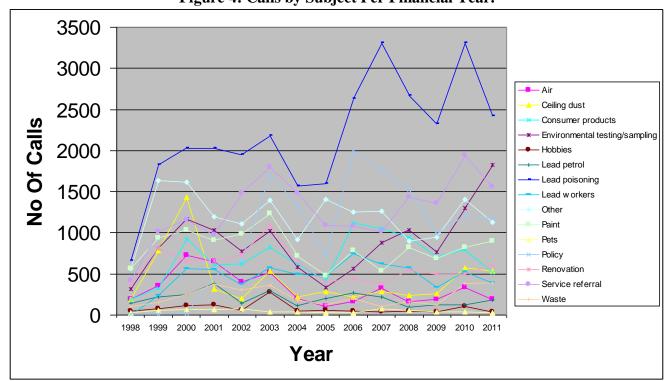


Figure 4: Calls by Subject Per Financial Year.

Breakdown of calls by subject per financial year.



NB: Usually, more than one subject is discussed in a call.

Source: GLASS Database.

Figure 5: Percentage of Total Calls by Subject Since 1998

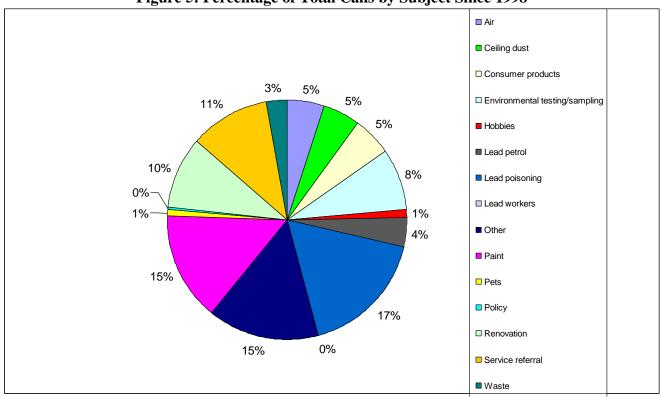




Table 3: Subjects Discussed In Calls in Financial Year 2009-2010 and 2010-2011

Call Subjects	2009-2010	2010-2011
Lead poisoning	3308	2423
Service referral	1947	1556
Other	1407	1131
Environmental testing/sampling	1300	1824
Policy	1212	1176
Paint	824	896
Consumer products	800	520
Ceiling dust	571	534
Lead workers	528	391
Renovation	494	607
Waste	383	394
Air	333	187
Lead petrol	128	186
Hobbies	109	39
Pets	37	25



■ Waste

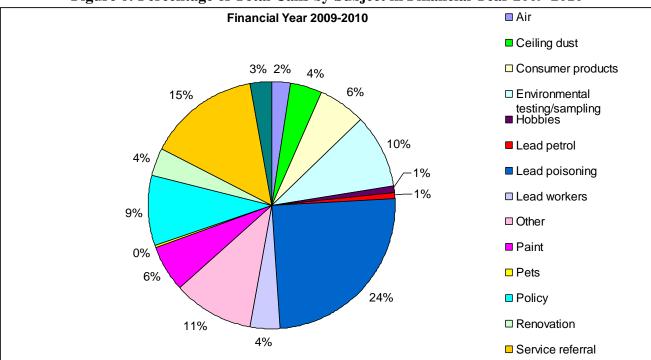


Figure 6: Percentage of Total Calls by Subject in Financial Year 2009-2010



Financial Year 2010-2011 ■ Air Ceiling dust 3% 2% 4% □ Consumer products 4% 13% ■ Environmental testing/sampling
■ Hobbies 15% 5% ■ Lead petrol ■ Lead poisoning ■ Lead workers 0% 10% 2% □ Other 0% Paint □ Pets 8% 21% Policy 10% ■ Renovation 3% ■ Service referral ■ Waste

Figure 7: Percentage of Total Calls by Subject in Financial Year 2010-2011



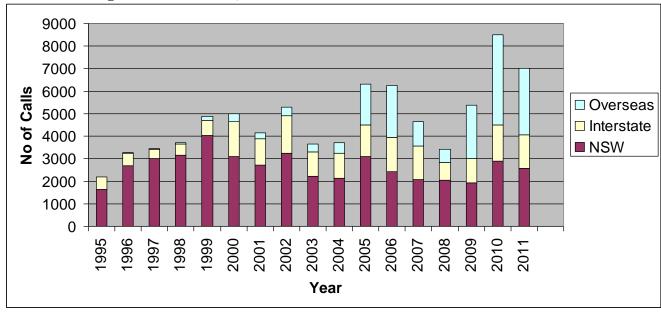


Figure 8: Total NSW, Interstate and Overseas Calls in Financial Years

In FY 2010-11, **36.7%** of calls came from our home state of New South Wales (NSW), **21.5%** came from the rest of Australia (interstate), and **41.4%** came from overseas.

Source: GLASS Database

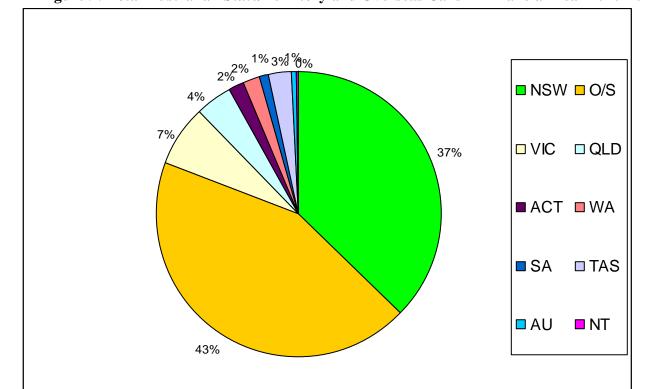


Figure 9: Total Australian State/Territory and Overseas Calls in Financial Year 2010-2011

Breakdown of state/territory or overseas origin of 7,006 in FY 2010-2011

NB: AU signifies calls from Australia where the state or territory has not been specified by the inquirer.



Source: GLASS Database.

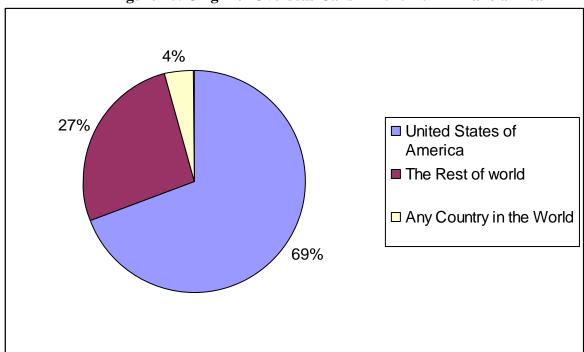


Figure 10: Origin of Overseas Calls in 2010-2011 Financial Year

Breakdown of major overseas origin of 2924 calls for 2010-2011 financial year.

. Of the **2924** calls (mainly emails), from overseas, **69%** were from the **USA**, **27%** were from the rest of the world and **4%** were from countries not-stated.



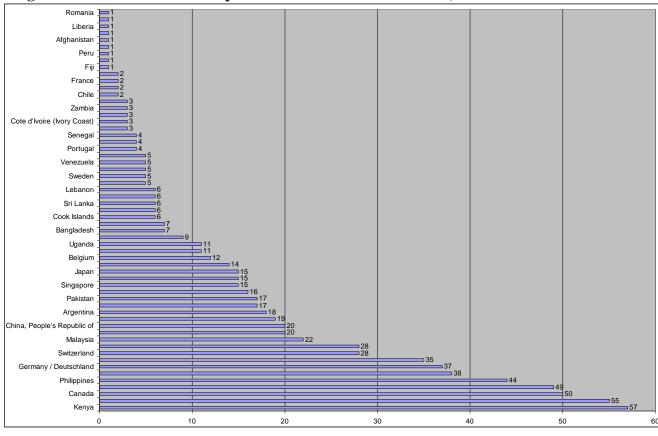


Figure 11: Overseas Calls Except USA and Countries not Stated, in 2010-2011 Financial Year

Breakdown of overseas origin of **785** calls except USA and countries not stated for 2010-2011 FY.

Of the **785** calls from countries (not including US) that were stated in the email, **57** were from **Kenya**, **55** were from **India**, **50** were from **Canada**, **49** were from **United Kingdom**, **44** were from the **Philippines**, **38** were from **Czech Republic**, **37** were from **Germany**, **35** were from **Indonesia**, **28**were from each of **Switzerland** and **Russian Federation** and **22** were from each of **China** (**PRC**) and **Malaysia**.

Table 4: Overseas Calls in 2010-2011 Financial Year

Country	No of Calls	Country	No of Calls
United States of	2021	Armenia	3
America			
Any Country in the	118	Cote d'Ivoire	3
World		(Ivory Coast)	
Kenya	57	Israel	3
India	55	Tanzania	3
United Kingdom	49	Zambia	3



Canada	50	South Africa	2
Philippines	44	Togo	2
Germany /	37	Chile	2
Deutschland			
Czech Republic	38	France	2
Indonesia	35	Benin	2
Switzerland	28	Uruguay	2
Russian Federation	28	Fiji	1
Malaysia	22	Poland	1
Egypt	19	Peru	1
China, People's	22	Norway	1
Republic of		-	
Argentina	18	Afghanistan	1
Cameroon	20	Nigeria	1
New Zealand	17	Kyrgyzstan	1
Brazil	16	Liberia	1
Pakistan	17	Guinea-Bissau	1
		Romania	1
Singapore	15		
The Netherlands	15		
Japan	15		
Morocco	11		
Mexico	14		
Belgium	12		
Spain	7		
Bangladesh	7		
Uganda	7		
Sri Lanka	6		
Lebanon	6		
Sweden	5		
Ireland	5		
Venezuela	5		
Cook Islands	5		
Nepal	5		
Portugal	4		
Ghana	4		
Senegal	4		
Hungary	4		
		=	

Figure 12: Number of Calls by Category Per Financial Year Source: GLASS Database



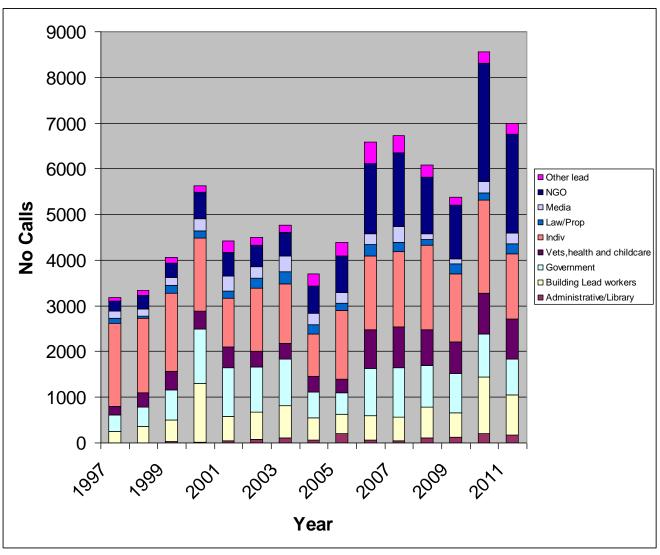
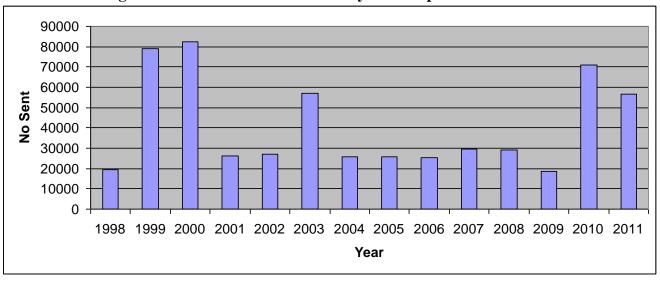


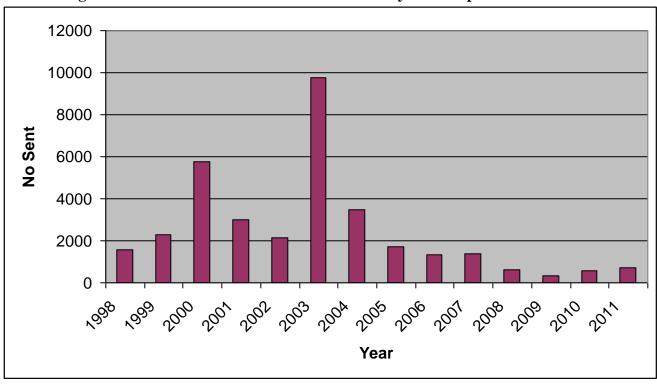


Figure 13: Publications Distributed by GLASS per Financial Year



Source: GLASS Database.

Figure 14: DSEWPaC Publications Distributed by GLASS per Financial Year





Info					
Pack	Topic	Info Pack	Topic	Info Pack	Topic
0	general info	24	Hobbies	48	non-English info
1	spot test	25	Shooters	49	Social change
2	lead assessment	26	Heavy metals	50	Olympics
3	Abatement	27	Sniffing	51	Cavity dust
4	blood / doctor	28	Asbestos	52	air toxics
5	teeth / bone	29	Waste	53	Death
6	Foetus	30	Training	54	Economics
7	HEPA filter	31	government	55	Ageing
8	Water	32	consumers	56	'safe' lead levels
9	Childcare	33	Research	57	climate change & lead
10	workers / adults	34	substitutes	58	skin absorption
11	Hair	35	Media	59	Lead comprehensive DIY Sample Lab Test Kit
12	ADD	36	green groups	60	Lead Basic DIY Sample Lab Test Kit
13	Councils	37	indigenous	61	Heavy Metal Comprehensive DIY Sampling Lab Test Kit
14	legislation / standards	38	prevention	62	Heavy Metal Basic DIY Sampling Lab Test Kit
15	cradle to grave	39	point source	63	Gender
16	litigation / liability	40	social justice	64	Avgas – Aviation Fuel
17	cars and lead	41	Lead companies	65	Lead Water DIY Sample Lab Test Kit
18	Ecotoxicology	42	MPs	97	Administration
19	Property	43	Health groups	98	response to need
20	domestic animals	44	other toxics	99	cover letter
21	paramedics	45	parents / cases		
22	alternatives	46	domestic plants		
23	Nutrition	47	History		

Table 5: Topics of Info Packs and Expert Referrals Distributed by GLASS



Table 6: Library ID No. of DSEWPC Publications & the Info Pack Numbers which contain them

Library ID		Γopic Area of the Info Packs which contain DSEWPaC Publications											
	0	3	4	13	17	19	24	29	38	48	59	60	65
1036										Y			
1037										Y			
1086	Y												
1087							Y						
1123					Y								
2646				Y			Y						
2647		Y		Y									
2648				Y			Y						
2649				Y			Y						
2650	Y			Y			Y		Y				
2651				Y			Y		Y				
2652				Y			Y						
2653	Y			Y			Y		Y				
2742		Y		Y		Y			Y				
2812				Y									
3807							Y						
4332								Y					
4388					Y								
5105	Y			Y					Y				
6523	Y			Y					Y				
11634		Y		Y							Y	Y	Y
7D 4 1	_	2	•	10	2	1	0	1		2	1	1	1
Total	5	3	0	13	2	1_	9	1	6	2	1	1	1

Source: GLASS Database

Number of each of DSEWPaC publications distributed by GLASS in FY 2010-2011

Copi es Sent	Library ID	Title, Author & URL of publications by what is now called DSEWPC
583	11634	Lead Alert - The Six Step Guide To Painting Your Home - Third Edition; DEWHA (Department of the Environment, Water, Heritage and the Arts, Australia); http://www.lead.org.au Useful Links – Government
47	426	Lead Alert - Painting Your Home?; CEPA;
18	2653	LEAD ALERT FACTS: Lead in Recreational Activities; Environment Australia; http://www.environment.gov.au/atmosphere/airquality/publications/recactivities.html
18	5105	LEAD ALERT Fact Sheet: LEAD - What is Lead? How Does Lead Affect Your Health? How Much of a Problem is Lead in Australia? What are we doing to Manage Lead?; Environment Australia; www.environment.gov.au/atmosphere/airguality/publications/leadfs.html



18	6523	LEAD ALERT FACTS: Lead and Your Health; Environment Australia; http://www.environment.gov.au/atmosphere/airquality/publications/health.html
14	2650	LEAD ALERT FACTS: Lead and the Environment; Environment Australia; www.environment.gov.au/atmosphere/airquality/publications/environment.html
13	512	Lead Alert - Lead In Paint - Is your house paint flaking or chalking? - English – blue pamphlet with woman; CEPA;
9	2742	[SUPERSEDED] Lead Alert - The Six Step Guide To Painting Your Home – Second Edition; Environment Australia;
5	2651	LEAD ALERT FACTS: Lead in Ceramics; Environment Australia, now called Dept of Environment and Water Resources;
_		http://www.environment.gov.au/atmosphere/airquality/publications/ceramics.html
2	915	An overview of the health effects of lead - From: Reducing lead exposure in Australians. Final report pp 13-19; Greene, Deni; Berry, Prof Mike; Garrard, Dr Jan;
1	1355	Lead Alert - A Guide For Health Professionals; CEPA - Alperstein, Dr Garth; Taylor, Dr Roscoe and Vimpani, Prof Graham; http://www.lead.org.au/Lead Alert A Guide For Health Professionals 1994 SCANNED.pdf
1	2812	Lead Alert - Painting An Older Home? Does Your Old Paint Contain Lead? Lead Is A Health Hazard [POSTER]; Environment Australia;
1	2649	LEAD ALERT FACTS: Lead in Auto Paints; Environment Australia; www.environment.gov.au/atmosphere/airquality/publications/autopaints.html
1	2647	LEAD ALERT FACTS: Lead in House Paint; Environment Australia; www.environment.gov.au/atmosphere/airquality/publications/housepaint.html
1	2646	LEAD ALERT FACTS: Lead in Marine Paints; Environment Australia; www.environment.gov.au/atmosphere/airquality/publications/marinepaints.html
1	2648	LEAD ALERT FACTS: Lead in Pottery; Environment Australia; www.environment.gov.au/atmosphere/airquality/publications/pottery.html
1	2652	LEAD ALERT FACTS: Lead in Stained Glass; Environment Australia; www.environment.gov.au/atmosphere/airquality/publications/stainedglass.html
734		

Table 8: Web-published information about lead and lead abatement

Fact Sheets

GLASS revised the first fact sheet below, , and wrote and translated the remaining 12 fact sheets below, during FY 2010-2011 (text copied from http://www.lead.org.au/fs-index.html):

Fact sheets

- 27. Countries where Leaded Petrol is Possibly Still Sold for Road Use, As at 17th June 2011
- 61. Prevention of Exposure to Lead at Work in Indonesia
- 62. Mencegah kontak dengan timbal di tempat kerja di Indonesia
- 63. How to Protect Your Family from Lead in Indonesia
- 64. Bagaimana melindungi keluargamu dari timbal di Indonesia
- 65. Cigarette Smoking & Lead Toxicity التدخين والتسمم بالرصاص : صحيفة معلومات
- 66. Medical Evaluation For Lead Exposure



- 67. Dangers of a blood lead level above 2 μg/dL and below 10 μg/dL to children
- 68. Dangers of a blood lead level above 2 μg/dL and below 10 μg/dL to adults
- 69. Biosolids used as fertilizer in China and other countries 在中国和其他国家用生物固体作肥料
- 70. What are the lead poisoning risks of a lead pellet, bullet or shot lodged in the body?

Newsletters

Four issues of our newsletter, LEAD Action News volume 11 numbers 1-4 were web-published at http://www.lead.org.au/nl.html

- 1. LEAD Action News vol 11 no 4, Who will end the leaded petrol death trade? PDF
- 2. LEAD Action News vol 11 no 3, China and Rosebery Re-visited PDF
- 3. LEAD Action News vol 11 no 2, Rosebery: The view from the ramparts PDF
- 4. LEAD Action News vol 11 no 1, The LEAD Group, twenty years on PDF

Reports

The following 9 reports were web-published at http://www.lead.org.au/reports.html

- 1. Leaded Vehicular Fuel and the Global Effort to Eliminate Lead Poisoning PDF
- The Scuttling of the ex-HMAS Adelaide (US-built Australian frigate) at Avoca Beach NSW on 13 April 2011 PDF
- 3. Model Work Health and Safety Regulations and Codes of Practice Public Comment PDF
- 4. Model Australian Public Health Policy PDF
- 5. Model Australian Public Health Policy Background PDF
- 6. Annual Activity Report of GLASS to DSEWPaC 2009- 2010 PDF
- 7. Appendix Annual Activity Report of GLASS to DSEWPaC 2009- 2010 PDF
- 8. Taylor Tobacco & Lead Toxicity PDF
- 9. The LEAD Group Inc 2010 Eighteen Year Review of Objectives PDF



Table 9: How New GLASS Clients in FY 2010-11 Heard About Us

"Heard by" types are either "Media Event" or "Word-of-Mouth" (WOM). NB: some clients were contacted **by** GLASS in our efforts to locate answers to other clients' questions.

Туре	No. How the Client Heard About GLASS						
<u> </u>	LEAD Group web site - www.lead.org.au - including "Form Response " "Membership						
Media_event	267 or Donation form" "						
Media_event	140 A letter from The LEAD Group to the organization of the respondent						
WOM	112LEAD Group (staff/interns, TAB or TLG members, Committee)						
Media_event	53 www.globalleadnet.org - Global Lead Network (GLN) set up by AECLP						
	LEAD Gp medrel INTERNATIONAL SPOTLIGHT ON ARSENIC AND LEAD						
Media_event	48 POISONING in Rosebery Tasmania						
Media_event	42 egroup - ipenlistserve of IPEN (International POPs Elimination Network)						
Media_event	38 LEAD Group Ads/Flyer/Order forms for DIY-Sampling Lead test kits 22/7/09 Plumbism & Autism Network (PAN) webpage -						
Media_event	36 http://groups.yahoo.com/group/Autism-Lead						
Media_event	GLASS / LEAD Gp Ph No found through a Google Search ie any website which lists 26 the no.						
WOM	24 Eco Expo / EcoExpo / Eco Xpo / EcoXpo, Moore Park Syd 2011						
VVOIVI	GoVolunteer ad on Seek.com (Volunteering Australia) for GLASS data-entry officer						
Media_event	23 etc						
WOM	23 Dulux						
Media_event	17 Lead Alert: Six Step Guide to Painting Your Home by EA Third edn 2009						
Media_event	17 Aust'n Dust Removalists Association website - www.adra.com.au						
WOM	17 Friend, family member, etc						
Media_event	13ToxicsDiscussion Egroup set up by National Toxics Network (NTN) on Yahoo Scuttling ex-warship off Avoca Beach makes no sense and may not be legal LEAD						
Media_event	13 Group Media Release						
WOM	13 CIU or ex-Environment Australia (EA) [ex - CEPA]						
Media_event	12 GoVolunteer ad on Seek.com (Volunteering Australia) for GLASS data-entry trainer						
Neither	12 Not applicable						
Media_event	11 White Pages - Sydney - online or bookform						
WOM	11 Pollution/Environment Line, NSW EPA/DECC/DECCW						
WOM	11 Poisons Information NSW						
	Information about SANIP (Sydney Aircraft Noise Insulation Project) on						
Media_event	10 www.lead.org.au						
Media_event	LEAD Group media release for LANv11n4: "Who will end the leaded petrol death 10 trade?"						
Media_event	9LEAD Group Media Release "Spotlight on High Cases of Lead Poisoning in China"						
WOM	8 Marrickville Council Sustainability Info Night 30/5/11						
WOM	8 Standards Australia including Ceramicware committee CS-094						
****	heavy-metals-wg - Heavy Metals Working Group (HMWG) of International POPs						
Media_event	7 Elimination Network (IPEN)						
WOM	7 A LEAD Group volunteer or intern						
WOM	6 Other Agency LEAD Gp MEDIA RELEASE 3/12/10 Radical new policy on prevention of lead						
Media_event	5 poisoning Adult Blood Lead Epidemiology and Surveillance (ABLES) listserv/egroup run by US						
Media_event	5 CDC						
Media_event	4 Lodged Lead Shot and Bullets Support (LLSBS) Group e-group on Yahoo website						
Media_event	4 Lead Poisoned Adults egroup at http://health.groups.yahoo.com/group/LPAE						
Media_event	4LEAD Gp MEDIA RELEASE - Thu 9th Dec 2010: Overwhelming body of research						



supports TLGs lead policy

Media event 4 Subscribe to LEAD Action News form

Children's Environmental Health Network (CEHN) cehncommunity & cehnscience

Media_event 4Listserv

WOM 4 Poisons Information, VIC
WOM 4 Poisons Information, QLD
WOM 4 Bunnings Hardware

WOM 4 Insulvac (ceiling dust removalist, member of ADRA)
WOM 4 ActionCOACH - The World's #1 Business Coaching Firm
WOM 4 ECA - Education Centre of Australia, Kent St Sydney

Media_event 3LAN - Lead Action News (any)

Safe Toys Coalition Egroup, run by WECF Germany TO:

Media_event 3 safetoys@googlegroups.com

Global Alliance to Eliminate Lead in Paint GAELP (jointly sponsored by UNEP &

Media_event 3WHO)

Media_event 3 LeadWorkers e-group at http://health.groups.yahoo.com/group/LeadWorkers

Ad for ADRA Ceiling Dust Removalists course 29-30 Mar 2011, on LEAD Gp

Media event 3 website

WOM 3 NTN (National Toxics Network)

WOM 3 Graduate School of the Environment, Macquarie University

WOM 3 Other department, NSW

WOM 3 Brisbane City Council (BCC), QLD

Media_event 2 What to Expect When You're Expecting book by Eisenberg

Media_event 2 Green Pages 1998

Media_event 2 Unspecified / unnamed database

Workers Health Centre website www.workershealth.com.au/facts057.html link to

Media_event 2TLG website

Media_event 2LRC Lead Safe web site - www.environment.nsw.gov.au/leadsafe

Media_event 2 Margaret Gee's Australian Media Guide

Media_event 2 Volunteer Search ad for The LEAD Group on screen @ CENTRELINK

Media event 2 Lead dangers for renovators in Sydney Mon Ch 7 News at 6pm

WOM 2 Faculty of Science, Macquarie University

WOM 2 Poisons Information, NT WOM 2 Lead Alert Pty Ltd WOM 2 Other, eg MP, Party

WOM 2 Other

WOM 2A client of the caller

WOM 2 Leadline, LAS NSW, CLAS, LASA or GLASS client

WOM 2 Poisons Information, TAS WOM 2 A patient of the GLASS client

WOM 2 Anglo Master Chimney Sweeps Pty Ltd.& Anglo Ceiling Sweeps

WOM 2 I've just always known about you

WOM 2A colleague (co-worker / workmate / boss) of the caller WOM 2 Dept of Health and Housing (DHHS), Tasmania

WOM 2 Sydney Analytical Laboratories (SAL), Seven Hills NSW

WOM 2 Brisbane City Coun said to call DSEWPaC CIU who said to call

WOM 2 World Health Organisation (WHO), Geneva

WOM 2 Jow Ga Kung Fu Head Academy, Leichhardt, Sydney

WOM 2 Pollution Information Tasmania (PIT), FORMED 1ST August 2009
WOM 2 Sampling Technologies Pty Ltd - for XRF testing of toys, etc
WOM 2 Global Alliance to Eliminate Lead in Paint WHO/UNEP Meeting

Media_event 1 The Australian Handyman Magazine



Media_event 1 Pre Purchase Property Report / Building Report

Media_event 1 Yellow Pages - Sydney - online or bookform

LEAD Gp media release: Elizabeth O'Brien recognised for outstanding service in

Media_event 1 lead poisoning prevn

LEAD Gp ad on Volunteering Australia website - www.govolunteer.com.au;

Media_event 1 <u>www.volunteer.com.au</u>

Media_event 1 Family Handyman (May - June)

Media_event 1 Council LEAD Project (CLP) section of LEAD Group website

Media_event 1 The Investigators, Geoff Surmai Channel 7
Media_event 1 The Glebe - Dangers of Lead Uncovered

EPA NSW Website - www.epa.nsw.gov.au now called Dept of Environment &

Media_event 1 Conservation (DEC)

Media_event 1 TEC Greenprint Conference

Media_event 1 LEAD Group media release – any

2 Media Releases - "Lead Poisoning Awareness Day (LPAD)" and "Safe Candles for

Media_event 1 LPAD"

GoVolunteer ad on Seek.com (Volunteering Australia) for Access/SQL expert/query

Media_event 1 writer

Ban Lead in Electronics (BLIE) egroup at http://groups.yahoo.com/group/Blie/ NOW

Media event 1 LSEE Lead Safe Elec

Media_event 1 http://groups.yahoo.com/group/BLPAC - Ban Lead in Paint and Cosmetics egroup

http://health.groups.yahoo.com/group/LPSCs - Lead Point Souce Communities

Media_event 1 egroup

Media event 1 Flyer for the Australian Dust Removalists Association (ADRA)

Media_event 1 Seek.com ad for Environmental & Occupational Health Researcher (Global)

Media_event 1 GoogleAds for DIY-Sampling Lead test kits from The LEAD Group Inc

Volunteer Search ad for GLASS Case Files Data-Entry Officer on Job Search site:

Media_event 1 <u>www.jobsearch.gov.au</u>

Detailed GLASS Questions & Answers on Pb since 2002, at

Media_event 1 http://www.lead.org.au/q&a/qna.html

Data-Entry of lead poisoning prevention case files AD on seek.com.au (Volunteering

Media event 1 Australia)

Media event 1 Purchase lead test kit form

Media_event 1 PanIntWorkGroupPestCorp EGROUP

Media_event 1 TOXICS GROUPS REJECT MINE / DHHS FINDINGS at mpi.org.au

Soil tests needed to lower risk of lead poisoning, says expert, SMH 29/9/10 quoting

Media_event 1 Elizabeth O'B

Media_event 1 GLASS, Summer Hill listing on True Local www.truelocal.com.au

ABC Radio Melbourne Babytalk podcast interview of Elizabeth O'Brien on still

Media_event 1 current dangers of lead

Elizabeth O'Brien interviewed by Natalie Jones on ABC Radio Goldfields Kalgoorlie

Media_event 1 re TLG new policy

Media_event 1 LEAD Group Media Release 23/12/2010 re: Lanv11n2 The view from the ramparts

Media_event 1 Protocom - media release distribution company

Media event 1 Heavy Metal Poisoning in an Australian Lead Mining Town LANv10n4

A factsheet for Australian toy importers and traders [Toy Fair handout, later web-

Media_event 1 published]

Media_event 12UE News interview of Prof Mark Taylor re: pesticides was played on 29/9/10

Media_event 1 LEAD Gp Media Release - Re: Killer candles

Media_event 1 ABC Radio - Re: lead poisoning a still current danger

WOM 1 Safe Work / SafeWork Australia

WOM 1 No Ship Action Group (NSAG) at Avoca Beach

WOM 1 Pearl Harbor Naval Shipyard

WOM 1 DHSV - Department of Human Services, Victoria



WOM 1 World Alliance for Mercury-Free Dentistry (WAMFD)

WOM 1 Royal Womens Hospital Melbourne

WOM 1 The interviewee of a journalist doing a story on lead WOM 1 Toxic Heavy Metals Taskforce Tasmania (THMTT)

WOM 1 Dulux Rep told Mitre 10 salesperson who told me to call GLAS

WOM 1 Pregnancy Advice Line, Australia

WOM 1 CRC CARE Pty Ltd Contamination Assessment & Remediation Env

WOM 1 Midwife or Childbirth Centre

WOM 1 Common Fund for Commodities (CFC)
WOM 1 Ruhr-University Bochum, Germany
WOM 1 Asbestos inspection consultancy

WOM 1 Friends of Erskineville / Ersikineville Community Garden

WOM 1 An accredited member of GreenPainters

WOM 1 ACIJ - Australian Centre for Independent Journalism, UTS
WOM 1 SESA - Safety & Environmental Services Australia Pty Ltd
WOM 1 Poisons Info SA said to call CIU who said to call GLASS

WOM 1 Brain-Gut Connection Wrkshp, Embersits, NurtureWorks, Mindd

WOM 1 International Action Network on Small Arms (IANSA)

WOM 1 Paint contractor / Painter

WOM 1 Social Inquiry, Humanities Faculty, UTS, Sydney

WOM 1 NSW Cancer Council WOM 1 Architect (any)

WOM 1 Locals for Esperance Development (LED)

WOM 1 LEAD Working Committee of the NHMRC - 1st meeting 12/5/08

WOM 1 Real Estate Agent

WOM 1 Poisons Information, WA [Princess Margaret Hospital]

WOM 1 An analysis laboratory (any)

WOM 1 Australian Dust Removalists Association (ADRA) member
WOM 1 NICNAS Nat'al Industrial Chemicals Notific'n & Assess't Sch
WOM 1 Neighbour, resident or rate-payer from client's council area

WOM 1 A tenant

WOM 1 MPI (Mineral Policy Institute)

WOM 1 MPA (Master Painters Australia) NSW

WOM 1 Poisons Information, ACT

WOM 1 Dept of Fair Trading (DoFT), NSW WOM 1 PHU (Public Health Unit) - any, NSW

WOM 1 ACTA (Australian Chemical Trauma Alliance)
WOM 1 JBS Environmental Services & Technology

WOM 1 APMF (Australian Paint Manufacturers Federation)

WOM 1 Marrickville Council, NSW

WOM 1 Tenants advice / advocacy service / Tenants Advisory Bureau

WOM 1 Wattyl Paints
WOM 1 CTI Consultants

WOM 1 Health Department, QLD

5. Staff

Volunteers and Interns During FY 2010-11

Any one who wishes to contribute to our effort at lead education while expanding their resumés and work experience should contact us at 1800 626 086 or check out The LEAD Group's volunteer job ads



at $\underline{www.seek.com.au}$ - then click on Seek Volunteer; or $\underline{www.volunteersearch.gov.au}$ or $\underline{http://www.lead.org.au/volunteer.html}$

The following people volunteered at GLASS during Financial Year 2010-11 (and if known to us, the non-English speaking background is included in brackets). Their work is highly valued and appreciated.

Table 10: GLASS Volunteers and Interns During FY 2010-11

- 1. Alex Jewson
- 2. Alexandra Tsounis
- 3. Alisa Nittava
- 4. Andrew Katelaris
- 5. Anne Kuepper
- 6. Ardhika Wira
- 7. Ashika Nadan
- 7. Asimka Madan
- 8. Aung Myin Thu
- 9. Chirag Patel (Hindi)
- 10. Christine Jung
- 11. Daniel Yang
- 12. Danielle Cooper
- 13. David Ratcliffe
- 14. Deena Kamoda (Hindi)
- 15. Dharmin Thakkar (Gujarati)
- 16. Diep Phan
- 17. Franky Tham (Indonesian)
- 18. Frolinsia Tjan
- 19. Fung Kwan Lo (Chinese)
- 20. Hannah Beedham
- 21. Hanny Tania
- 22. Hitesh Lohani (Hindi)
- 23. Ian Smith
- 24. Isaac Cheng
- 25. Jaime Lao (Filipino)
- 26. Jayapriya Velu
- 27. Jeong Hyun Lim (Korean)
- 28. Jigar Patel (Hindi)
- 29. Joanne Farrely
- 30. Jyoti Bapat (Hindi)
- 31. Kate Whittaker
- 32. Kinner Shah (Hindi)
- 33. Kobe He

- 34. Lilibeth Lofthouse
- 35. Mandy Zhao
- 36. Margaret Etherton
- 37. Max Xue (Chinese)
- 38. Michelle Calvert
- 39. Mira Paounova (Bulgarian)
- 40. Nantida Ardharn
- 41. Nisha Moras
- 42. Rahela Haque
- 43. Rashmi Kamalanesan (Sri Lankan)
- 44. Rebecca Chen
- 45. Robert Taylor
- 46. Roger Kilburn
- 47. Russel Ng
- 48. Sam Patel (Hindi)
- 49. Samantha Dupuch (French)
- 50. Samy Saad, Dr (Arabic)
- 51. Saori Nakamura (Japanese)
- 52. Seetha Vijay (Hindi)
- 53. Shasha Li (Chinese)
- 54. Shikha Taneja
- 55. Shobha Jambagi
- 56. Shristi Lohani
- 57. Skye Theodorou
- 58. Stepan Syrkhaev (Russian)
- 59. Tom Zheng
- 60. Waqas Ghori
- 61. Yan Lu
- 62. Yan Zheng
- 63. Yulia Didenko
- 64. Zhu Well Hung (Chinese)
- 65. Zoe Linan Han
- 66. Zoe Yin

Source: GLASS Excel Shift Roster for volunteers and staff



Table 11: Total Hours Worked at GLASS During FY 2010-11

Volunteers logged 4087.40 hours
Emma Tao Xu and Zac Gethin-Damon
Full Time Manager (Elizabeth O'Brien) logged 2641.5 hours
Webmaster (David Ratcliffe) 1342.75 hours
Anne Roberts(Editor / Writer / Illustrator) 624.00 hours
TOTAL HOURS WORKED 9221.45 hours

Source: Staff Roster, Manager and Administrator's Timesheet & David Ratcliffe.

6. Acknowledgements

Report Contributors

Web data provided by David Ratcliffe, Webmaster, The LEAD Group. Financial data provided by Christine Pollard, Accountant for The LEAD Group and Ardhika Wira, Bookkeeper for The LEAD Group. Report prepared by Elizabeth O'Brien and Anne Roberts using SQL queries written by Ian Smith, Mira Paounova, Anne Kuepper, Himanshukumar Patel and Bhargav Patel, and Excel spreadsheets designed by Emma Tao Xu and Alex Jewson.

Huge thanks go especially to our long-serving web-master David Ratcliffe and the work of Macquarie University interns Russell Ng and Hannah Beedham in writing our second "Lead poisoning by country" Report – *Lead Poisoning in China*. The development of this publication was assisted by funding kindly received from the Australian Department of Sustainability, Environment, Water, Population & Communities (DSEWPaC).

7. Disclaimer

The views expressed herein are not necessarily the views of the Australian Government, and the Australian Government does not accept responsibility for any information or advice contained herein.

8. Appendix

Table 12: Author, Title and URL & No. of Library Articles distributed by GLASS During FY 2010-11

Please see the Appendix following. GLASS_Annual_Report_to_DEWHA_2010-2011_Appendix.pdf